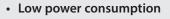
# PIV SERIES PTFE & PEEK VALVES



The PIV series features the same solenoid-operation and multifunctional valve stem design as the NIV series but with the added benefit of a PEEK body. This enables the PIV series to deliver higher pressures and provide enhanced durability. All wetted areas of the PIV series are PTFE and PEEK.



- · Compact, lightweight design
- Bidirectional
- · Minimal dead volume
- · Fully flushable
- All wetted areas PTFE or PEEK
- · Ideal for use with corrosive media
- · High cycle life
- Fast response time
- · Proudly made in the USA





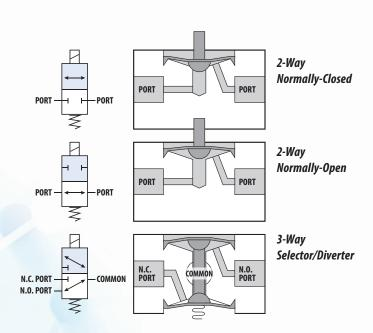






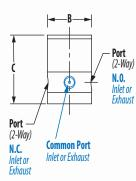
More Details	clippard.com/link/piv-series		
Wattage	1.0 to 15 watts		
Voltage	12 to 24 VDC (additional options available)		
Response Time	5 to 50 ms typical		
Ports	#10-32, 1/4-28 UNF, or 1/8 NPS		
Operating Pressure	Vac. to 30 psig (2 bar) or 100 psig (7 bar)		
Operating Temp. Range	-20 to 158°F (-29 to 70°C)		
Mount	#2-56, #4-40, or manifold (0.118" thru hole)		
Medium	Air, water, gas, or compatible fluids		
Max. Flow	60 l/min @ 30 psig (2 bar) air 115 l/min @ 100 psig (7 bar) air		
Material, Wetted	PTFE, PEEK, FKM*		
Function	2-way normally-closed or normally-open, 3-way selector/diverter		
Flow Range	5 to 60 l/min @ 30 psig (2 bar) air 10 to 115 l/min @ 100 psig (7 bar) air		
Documentation	CE, RoHS		
Connection	18" (45 cm) wire leads		

<sup>\*</sup>Manifold version only







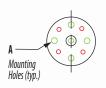


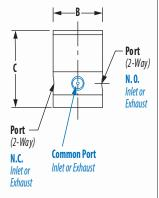


- All versions3-Way only
- Orifice 1 only
- Orifice 2: 2-Way Normally-Closed only
- Orifice 2: 2-Way Normally-Open & 3-Way

#### Orifice 3 & 4

All In-Line Versions





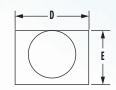


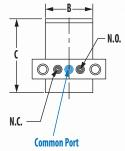
■ All versions

3-Way only2-Way Normally-Closed only2-Way Normally-Open & 3-Way

### Orifice 1, 2, 3, & 4

All Manifold Mount Versions





#### **DIMENSIONS**

<b>Orifice</b>	A	В	C	D	E	F
1	#2-56 0.094" (2.4) deep	0.750" (19.1)	1.154" to 1.162" (29.3 to 29.5)	1.250" (25.4)	0.875" (22.2)	#2-56 0.188" (4.8) deep
2	#4-40 0.125" (3.2) deep	1.000" (25.4)	1.487" to 1.492" (37.8 to 37.9)	1.250" (31.8)	1.125" (28.6)	#4-40 0.250" (6.4) deep
3	#4-40 0.125" (3.2) deep	1.250" (31.8)	1.813" to 1.863" (46.1 to 47.3)	1.625" (41.3)	1.375" (34.9)	#4-40 0.250" (6.4) deep
4	#4-40 0.125" (3.2) deep	1.500" (38.1)	2.038" to 2.088" (51.8 to 53.0)	1.875" (47.6)	1.625" (41.3)	#4-40 0.250" (6.4) deep

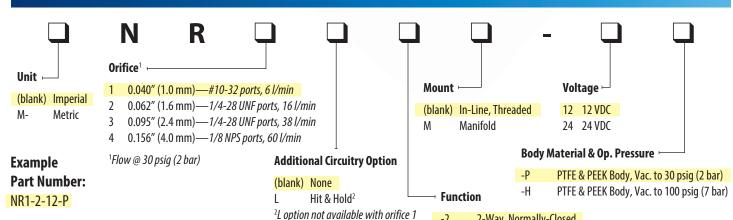
Dimensions shown are in inches (millimeters listed in parentheses).

Visit clippard.com for more detailed 2D and 3D drawings.

# ORDERING INFORMATION

All versions

3-Way Only



## **PEEK ZERO DEAD VOLUME FITTINGS**

IJ2 1/4-28 thd.-1/16" ID Hose Barb

IJ6 1/4-28 thd.-3/16" ID Hose Barb

P6 1/8-27 NPS thd.-3/16" ID Hose Barb

IT2 #10-32 thd.-1/16" ID Hose Barb

Available in packages of 5 (-PKG) or in bulk (-BLK)



-2 2-Way, Normally-Closed O-2 2-Way, Normally-Open

-3 3-Way Selector/Diverter

For more info, scan the QR code or visit clippard.com/link/piv-series



TDS PIV-01, Rev. 050225 (2/2) 877-245-6247 | clippard.com