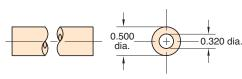
# **HOSE & TUBING**



### 1/2" O.D. 95A Polyurethane Tubing

Flexible, durable ether based tubing





Working Range: 0 to 105 psig at 100°F Maximum 120°F

Static Burst Pressure: Over 420 psig at 75°F

Color: Clear

Lengths Available: 50' and 250'

Bend Radius: 1 1/8"

0.320 dia. Note: Designed for use with push-in fittings.

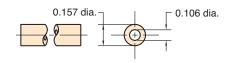
Part No.

URT1-1610-CLT-□

### 5/32" O.D. 50D Polyethylene Tubing

Linear low density tubing





Working Range: 0 to 105 psig at 100°F Maximum 120°F

Static Burst Pressure: Over 540 psig at 75°F

**Colors:** Solid: Black or Natural **Lengths Available:** 50' and 500'

Bend Radius: 1/2"

Note: Designed for use with push-in fittings.

Part No.

PET1-0503-□-□

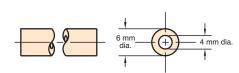
#### Note:

Specify color on order, and use full product number (including code letters for color) as shown in Price List. If no color is specified, natural will be furnished.

### 6 mm O.D. 50D Polyethylene Tubing

Linear low density tubing





Working Range: 0 to 105 psig at 100°F Maximum 120°F Static Burst Pressure: Approximately 560 psig at 75°F

Colors: Solid: Black or Natural Lengths Available: 50' and 500'

Bend Radius: 1 1/4"

Note: Designed for use with push-in fittings.

**Part No.**PET1-0604M-□-□

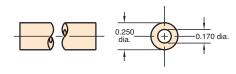
### Note:

Specify color on order, and use full product number (including code letters for color) as shown in Price List. If no color is specified, natural will be furnished.

# 1/4" O.D. 50D Polyethylene Tubing

Linear low density tubing





Working Range: 0 to 105 psig at 100°F Maximum 120°F Static Burst Pressure: Approximately 480 psig at 75°F

Colors: Solid: Black or Natural Lengths Available: 50' and 500'

Bend Radius: 1 1/4"

Note: Designed for use with push-in fittings.

Part No.

PET1-0805-□-□

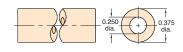
### Note

Specify color on order, and use full product number (including code letters for color) as shown in Price List. If no color is specified, natural will be furnished.

# 3/8" O.D. 50D Polyethylene Tubing

Linear low density tubing





Working Range: 0 to 105 psig at 100°F Maximum 120°F Static Burst Pressure: Approximately 600 psig at 75°F

Colors: Solid: Black or Natural Lengths Available: 50' and 500'

Bend Radius: 2"

Note: Designed for use with push-in fittings.

# **Part No.**PET1-1208-□-□

### Note

Specify color on order, and use full product number (including code letters for color) as shown in Price List. If no color is specified, natural will be furnished.